

Athalon™ maximum-life filters deliver the highest level of sustained fluid system protection, across all applications, regardless of severity.

Featuring an industry leading Beta<sub>X(C)</sub>=2000\* filter efficiency; the highest rated filter performance available today.

(\* per ISO 16889)

## **Notes and Specifications Filter Housing**

- Flows to 760 L/min (200 US gpm)
- Pressures to 41 Bar (600 psi)
- Port Size 11/2" 2" and 21/2"
- Rated Fatique Pressure:

0 - 41 bar (600 psi) per NFPA T2.06.01R2-2001 CAT C/90/\*(1 million cycles), verified by testing at 0-48 bar (687 psi) for 1 million cycles. Contact Pall for applications with higher pressures at lower cycles

· Filter Element Burst Pressure:

10 bard (150 psid)

Fluid Compatibility:

Compatible with all petroleum oils and most water glycols, water-oil emulsions, and synthetic hydraulic and lubrication fluids

· Temperature Range:

Fluorocarbon Seals:
-29 °C to 120 °C (-20 °F to 248 °F)
60 °C (140 °F) maximum in HWCF or water glycol fluids

- Bypass Valve Setting:
  - 4.5 bard (65 psid) or
  - 1.7 bard (25 psid)
- Indicator Pressure Setting:

3.5 Bard (50 psid) or

1.1 bard (16 psid)

· Materials of Construction:

Head and Cover: Ductile Cast Iron

Tube: Carbon steel

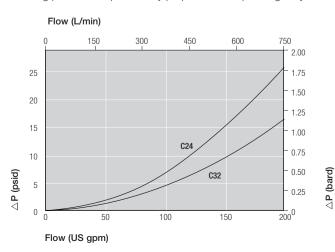
• Filter Element :

Inorganic fibers impregnated and bonded with epoxy resins. Polymer endcaps. Anti-static media design

### **Pressure Drop Information**

#### Housing pressure drop using fluid with 0.9 S.G.

Housing pressure drop is directly proportional to specific gravity.



# **New: UR310 Series**

## Athalon™ Return Line Filters

- Keeps fluids the cleanest, longest, for the greatest value
- Provides consistent, reliable, protection of system components over the full service life of the filter element
- Rapidly achieves and sustains required fluid system cleanliness
- Delivers maximum filter capacity in the smallest footprint
- Prevents electrostatic discharge from damaging your filter and degrading your fluid

### **Features**

- Patented Ultipleat (laid-over pleat) filter medium pack
- Pall Stress-Resistant Technology (SRT) Media
- Coreless filter element configuration
- Low clean differential pressure for low energy operation



## **Element Pressure Drop**

### 310 Series Filter Elements - bard/1000 L/min (psid/US gpm)

Length Code	AZ	AP	AN	AS	AT
08	5.52 (0.302)	2.30 (0.126)	1.82 (0.100)	1.32 (0.072)	0.82 (0.045)
13	3.31 (0.182)	1.38 (0.076)	1.09 (0.060)	0.79 (0.043)	0.49 (0.027)
20	2.18 (0.120)	0.91 (0.050)	0.72 (0.040)	0.52 (0.029)	0.33 (0.018)
40	1.10 (0.060)	0.46 (0.025)	0.36 (0.020)	0.26 (0.014)	0.16 (0.009)

Multiply actual flow rate times factor in table below to determine pressure drop with fluid at 32 cSt (150 SUS), 0.9 S.G. Correct for other fluids by multiplying new viscosity in cSt/32 (SUS/150) x new S.G./0.9. Note: factors are per 1000 L/min and per 1 US gpm

## Sample $\Delta P$ calculation

UR310 Series 13" length housing with C24 ( 1½" BSPP) ports using AN grade media. Operating conditions 300 L/min flow rate using a hydraulic fluid of 50 cSt and specific gravity (s.g.) 1.2.

#### Total Filter ∆P

- =  $\Delta P$  housing +  $\Delta P$  element
- $= (0.3 \times 1.2/0.9)$  bard (housing)
- + ((300 x 1.09/1000) x 50/32 x 1.2/0.9) bard (element)
- = 0.4 (housing) + 0.68 bard (element)
- = 1.08 bard (15.68 psid)

# **Ordering Information**

For new installations, select one complete part number from each section below

# Section 1 Housing P/N: UR310



Note: Pall Athalon filter housings are supplied without filter elements or warning devices fitted. Never operate the filter unless a filter element is fitted and all warning device ports are sealed.

Note: Z indicates fluorocarbon seals are standard. Other options are available; contact Pall. Housing P/N designates indicator port fitted with a plastic shipping plug.

Table A	Table B
Port & Length Options	Bypass & Orientation Options
Tables 1, 2 and 3	Tables 4
A2408Z	A, AH, G and GH
A2413Z	A, AH, G and GH
A2420Z	A and G
A3213Z	A, AH, G and GH
A3220Z	_ A and G
A3240Z	A and G
C2408Z	A, AH, G and GH
C2413Z	A, AH, G and GH
C2420Z	_ A and G
C3213Z	_A, AH, G and GH
C3220Z	_ A and G
C3240Z	A and G
D3213Z	A, AH, G and GH
D3220Z	A and G
D3240Z	A and G
D4013Z	AH and GH
D4020Z	A and G
D4040Z	A and G
F3213Z	A, AH, G and GH
F3220Z	A and G
F3240Z	A and G
F4013Z	AH and GH
F4020Z	A and G
F4040Z	A and G

## **Table 1: Housing Port Options**

Code	Port Style
А	SAE J1926 straight thread
С	BSP ISO 228 threads
D	Flange J518C Code 61
F	ISO 6162 split flange

#### Table 2. Port Size

Table 2. Full Size			
Code	Port Style		
24	1 1/2" nominal		
32	2" nominal		
40	2 1/2" nominal		

#### Table 3: Housing Length and Seal Options

Code	Length and Seal Material		
08Z	8" nominal length, fluorocarbon seals		
13Z	13" nominal length, fluorocarbon seals		
20Z	20" nominal length, fluorocarbon seals		
40Z	40" nominal length, fluorocarbon seals		

## Table 4: Bypass Valve and Service Options

Code	Bypass Valve and Service Type
Α	1.7 bard (25 psid) bypass valve, cover service
AH	1.7 bard (25 psid) bypass valve, head service
G	4.5 bard (65 psid) bypass valve, cover service
GH	4.5 bard (65 psid) bypass valve, head service

## Seal Kit P/N: SR310SKZ

#### \*Other seal material options are available; Contact Pall.

## Section 2 Element P/N: UE 310

Table 5

Table 3

Note: Z indicates fluorocarbon seals are standard. Other options are available; contact Pall.

#### **Table 5: Filter Element Options**

Code	β <sub>X</sub> (c) ≥2000 based on ISO 16889	CST Rating*
AZ	3	07/04/01
AP	5	11/08/03
AN	7	13/09/04
AS	12	15/11/06
AT	25	16/14/08

\* CST: Cyclic Stabilization Test to determine filter rating under stress conditions, based on SAE ARP4205

Section 3 (At least one Differential Pressure Indicator or 'B' type blanking plug must be ordered)

# Differential Pressure Indicator P/N:





Z Table 7

Note: If no differential pressure indicator is selected, 'B' type blanking plug (P/N HC9000A104Z) must be ordered separately and fitted to replace the plastic shipping plug.

Note: Z indicates fluorocarbon seals are standard. Other options are available; contact Pall.

### **Table 6: Indicator Options**

Code	Brass Option indicator
A218M	Electrical switch (SPDT) with Hirschmann connector
A218R	Electrical switch (SPDT) with Hirschmann connector
	with Red and Green LED indicators
A219D	Visual indicator

Other options are available; contact Pall.

## **Table 7: Indicator Pressue Setting Option**

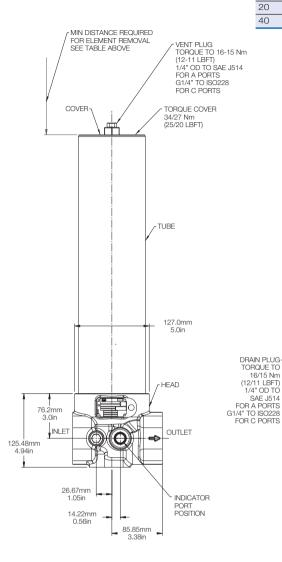
Code	Valve
084	For 'A' Valve Option - Housings (1.1 bard - 16 psid)
091	For 'G' Valve Option - Housings (3.5 bard - 50 psid)

Other setting options are available; contact Pall.

# **Dimensional Drawings**

Dimensions in mm (inches)

Length	Overall length	Cover Service Element	Head Service Element	Empty Weight
Code	mm (in)	Removal Clearance mm (in)	Removal Clearance mm (in)	kg (lb)
8	452.1 (17.80)	248 (9.8)	290 (11.4)	14 (30.9)
13	586.7 (23.10)	383 (15.1)	437 (17.2)	16.5 (36.4)
20	756.9 (29.80)	553 (21.8)	N/A	19.7 (43.4)
40	1264.9 (49.80)	1061 (41.8)	N/A	29.2 (64.2)



DRAIN PLUG
TORQUE TO
34/27 Nm
(25/20 LBFT)

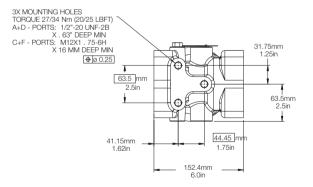
OVERALL LENGTH
SEE TABLE ABOVE

OVER SERVICE

MIN CLEAFANCE
DISTANCE FOR
REMOVAL OF BOWL
SEE TABLE ABOVE

HEAD SERVICE

The equipment has been assessed in accordance with the guidelines laid down in The European Pressure Directive 97/23/EC and has been classified within Sound Engineering Practice S.E.P. Suitable for use with Group 2 fluids only. Consult Sales for other fluid gas group suitability.

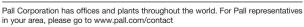




25 Harbor Park Drive
Port Washington NY 11050
+1 516 484 3600 telephone
+1 800 289 7255 toll free US

Portsmouth - UK +44 (0)23 9233 8000 telephone +44 (0)23 9233 8811 fax industrialeu@pall.com





Because of technological developments related to the products, systems, and/or services described herein, the data and procedures are subject to change without notice. Please consult your Pall representative or visit www.pall.com to verify that this information remains valid.

© Copyright 2015, Pall Corporation. Athalon, Pall and (PALL) are trademarks of Pall Corporation.

® Indicates a trademark registered in the USA. Better Lives. Better Planet and

Filtration. Separation. Solution.sм are service marks of Pall Corporation.